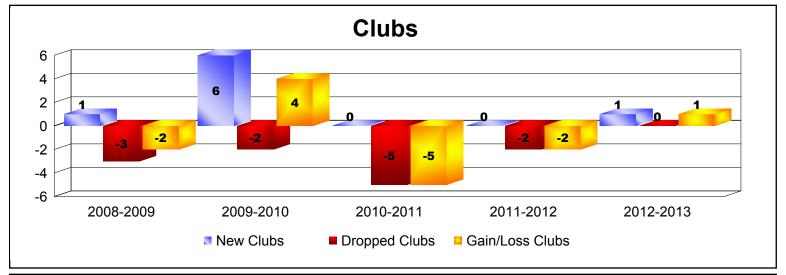
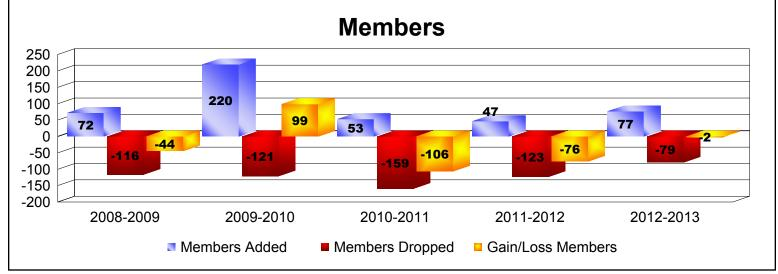
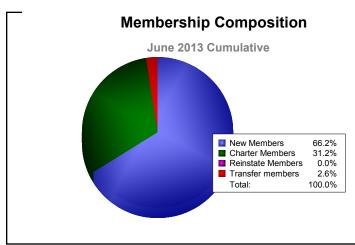
District 119

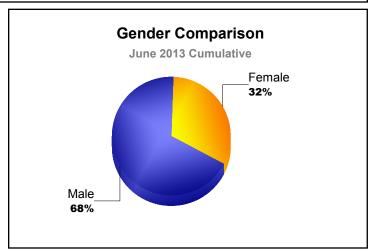
As of June 2013 Cumulative

Year	New Clubs	Dropped Clubs	Gain/ Loss Clubs	New Members	Charter Members	Reinstate Members	Transfer Members	Total Member Added	Total Members Dropped	Gain/ Loss Members
2008-2009	1	-3	-2	44	20	1	7	72	-116	-44
2009-2010	6	-2	4	74	142	3	1	220	-121	99
2010-2011	0	-5	-5	51	0	1	1	53	-159	-106
2011-2012	0	-2	-2	43	0	1	3	47	-123	-76
2012-2013	1	0	1	51	24	0	2	77	-79	-2
Average	2	-2	-1	53	37	1	3	94	-120	-26









MBR0065 Page 1 of 1 9/12/2013 11:17:34AM